

A layered approach to container and Kubernetes security

Table of contents

| Introduction | 2 |
|--|----|
| Comprehensive container and Kubernetes security: Layers and life cycle | 2 |
| Build security into your applications | 4 |
| 1. Use trusted container content | 4 |
| 2. Use an enterprise container registry for more secure access to container images | 5 |
| 3. Control and automate building container images | 6 |
| 4. Integrate security into the application pipeline | 7 |
| Deploy: Managing deployment configuration, security, and compliance | 8 |
| 5. Platform configuration and life-cycle management | 8 |
| 6. Identity and access management | 9 |
| 7. Security for platform data | 9 |
| 8. Automate policy-based deployment | 10 |
| Protect running applications | 11 |
| 9. Container isolation | 11 |
| 10. Application and network isolation | 13 |
| 11. Securing application access | 14 |
| 12. Observability | 15 |
| Extending security with a robust ecosystem | 15 |
| Conclusion | 16 |



in linkedin.com/company/red-hat



Introduction

Containers have garnered broad appeal through their ability to package an application and its dependencies into a single image that can be promoted from development to test to production. Containers help provide consistency across environments and across multiple deployment targets like physical servers, virtual machines (VMs), and private or public clouds. With containers, teams are better equipped to develop and manage the applications that deliver business agility.

Managing containers at scale requires orchestration. Kubernetes is the container orchestration platform of choice for the enterprise. Kubernetes clusters can be deployed on-premise, as well as in public, private, or hybrid clouds. For this reason, Kubernetes is an ideal platform for hosting cloudnative applications that require rapid scaling.

With many organizations now running essential services on containers, implementing container security has never been more critical. This whitepaper describes the key elements of security for containerized applications managed with Kubernetes.

Comprehensive container and Kubernetes security: Layers and life cycle

Containers allow developers to build and promote an application and its dependencies as a unit. Containers also allow for multitenant application deployments on a shared host, making it simpler to maximize use of your servers. You can deploy multiple applications on a single host, spinning up and shutting down individual containers as needed. Unlike traditional virtualization, you do not need a hypervisor to manage guest operating systems (OS) on each VM. Containers virtualize your application processes, not your hardware.

Of course, applications are rarely delivered in a single container. Even simple applications typically have a front end, a back end, and a database. And developing modern microservices-based applications means deploying multiple containers—sometimes on the same host and sometimes distributed across multiple hosts or nodes as shown in Figure 1.

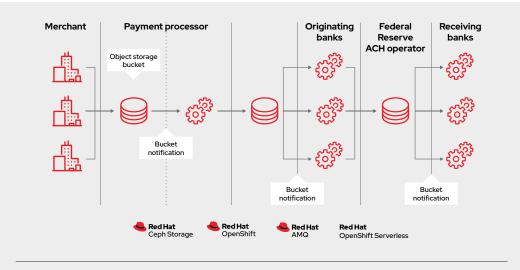


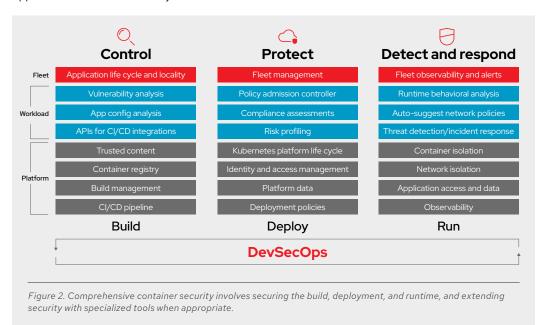
Figure 1. Container environments can be complex and distributed across multiple nodes.



When deploying containers at scale, you need to consider how you will manage operations, scalability, and security:

- Which containers should be deployed to which hosts?
- Which host has more capacity?
- ▶ Which containers need access to each other and how will they discover each other?
- ▶ How do you control access to and management of shared resources such as network and storage?
- ▶ How do you monitor container health?
- ▶ How do you automatically scale application capacity to meet demand?
- How do you support developer self-service and automate build and deployment processes while also meeting security requirements?

Securing containers is a lot like securing any running Linux® process. You need to integrate security throughout the layers of the solution stack before you deploy and run your container. You also need to make security a continuous process throughout the application and platform life cycles, adapting to respond to new threats and solutions as they emerge. Figure 2 illustrates a comprehensive approach to container security.



You can build your own Kubernetes environment, which requires spending time configuring, integrating, and managing individual components. Or you can deploy an application platform built on Kubernetes with automated configuration management and security features. This approach lets your team focus their energies on building the applications that provide business value rather than reinventing infrastructure.



Red Hat® OpenShift® delivers a consistent hybrid cloud enterprise Kubernetes platform for building and scaling containerized applications. Organization-wide use of Kubernetes requires additional capabilities that help you build security into your applications, automate policies that let you manage container deployment security, and protect the container runtime.

Red Hat OpenShift Platform Plus builds on the capabilities of Red Hat OpenShift with:

- Red Hat Advanced Cluster Management for Kubernetes for multicluster management, end-toend visibility, and control of your Kubernetes clusters.
- ▶ Red Hat Advanced Cluster Security for Kubernetes for Kubernetes-native security with DevSecOps capabilities to protect the software supply chain, infrastructure, and workloads.
- Red Hat Quay, a globally-distributed and scalable registry with advanced access control and security scanning.

Build security into your applications

Building security into your applications is critical for cloud-native deployments. Securing your containerized applications requires that you:

- 1. Use trusted container content.
- 2. Use an enterprise container registry.
- 3. Control and automate building containers.
- 4. Integrate security into the application pipeline.

1. Use trusted container content

When managing security, what is inside your container matters. For some time now, applications and infrastructures have been composed from readily available components. Many of these are open source packages, such as the Linux OS, Apache Web Server, Red Hat JBoss® Enterprise Application Platform, PostgreSQL, and Node.js. Containerized versions of these packages are also available so you can avoid building your own. However, as with any code you download from an external source, you need to know where the packages originated, who built them, and whether they contain any malicious code. Ask yourself:

- Will the container contents compromise my infrastructure?
- Are there known vulnerabilities in the application layer?
- Are the runtime and OS layers in the container up to date?
- ▶ How frequently will the container be updated and how will I know when it is updated?

Red Hat has been packaging and delivering trusted Linux content for years in Red Hat Enterprise Linux and across our portfolio. Red Hat now delivers that same trusted content packaged in Linux containers. With the introduction of Red Hat Universal Base Images, you can take advantage of the greater reliability, security, and performance of Red Hat container images wherever Open Container Initiative (OCI)-compliant Linux containers run. This means you can build a containerized application on Red Hat Universal Base Image, push it to the container registry of your choice, and share it freely without any subscription required.



Red Hat also provides a large number of certified images and operators for various language runtimes, middleware, databases, and more via the Red Hat Ecosystem Catalog. Red Hat certified containers and operators run anywhere Red Hat Enterprise Linux runs, from bare metal to VMs to cloud, and are supported by Red Hat and our partners.

Red Hat continuously monitors the health of the images we deliver. The Container Health Index grades the security risk of each container image, detailing how container images should be curated, consumed, and evaluated to meet the needs of production systems. Containers are graded based in part on the age and impact of unapplied security errata to all components of a container, providing an aggregate rating of container safety that can be understood by security experts and nonexperts alike.

When Red Hat releases security updates—such as fixes to run CVE-2019-5736, MDS CVE-2019-11091, or VHOST-NET CVE-2019-14835—we also rebuild our container images and push them to the public registry. Red Hat security advisories alert you to any newly discovered issues in certified container images and direct you to the updated image so that you can, in turn, update any applications that use the image.

There may be times when you need content that Red Hat does not provide. We recommend using container scanning tools that use continuously updated vulnerability databases to be sure you always have the latest information on known vulnerabilities when using container images from other sources.

Because the list of known vulnerabilities is constantly evolving, you need to check the contents of your container images when you first download them and continue to track vulnerability status over time for all your approved and deployed images, just as Red Hat does for Red Hat container images.

2. Use an enterprise container registry for more secure access to container images

Your teams are building containers that layer content on top of the public container images you download. You need to manage access to, and promotion of, the downloaded container images and the internally built images the same way you manage other types of binaries. A number of private registries support storage of container images—we recommend selecting a private registry that helps you automate policies for the use of stored container images.

Red Hat OpenShift includes a private registry that provides basic functionality to manage your container images. Red Hat Quay is available as a standalone enterprise registry, offering many additional enterprise features including team-based access control, geographic replication, and build image triggers.

The Clair project is an open source engine that powers the Red Hat Advanced Cluster Security for Kubernetes scanner and the Red Hat Quay vulnerability scanner. Scanning at the registry level is crucial in hardening your pipelines and catching vulnerabilities as early as possible. Later in the life cycle, you will want a solution that uses similar vulnerability scanning in your build, deploy, and runtime stages to discover and address issues as soon as possible.

Red Hat OpenShift also supports integration with other private registries you may already be using, such as JFrog's Artifactory and Sonatype Nexus.

redhat.com



3. Control and automate building container images

Managing this build process is key to better securing the software stack. Adhering to a "build once, deploy everywhere" philosophy means that the product of the build process is exactly what is deployed in production. It is also important to maintain the immutability of your containers. In other words, do not patch running containers—rebuild and redeploy them instead.

Red Hat OpenShift provides a number of capabilities for automating builds based on external events, as a way to improve the security of your custom images.

- ▶ Red Hat Quay triggers provide a mechanism for spawning a repository build of a Dockerfile from an external event such as a GitHub push, BitBucket push, GitLab push, or webhook.
- Source-to-image (S2I) is an open source framework for combining source code and base images (Figure 3). S2I allows your development and operations teams to collaborate on a reproducible build environment. When a developer commits code with git, under S2I, Red Hat OpenShift can:
 - Trigger automatic assembly of a new image from available artifacts—including the S2I base image—and the newly committed code (via webhooks on the code repository or some other automated CI process).
 - Automatically deploy the newly built image for testing.
- ▶ Promote the tested image to production status and automatically deploy the new image through the continuous integration/continuous delivery (CI/CD) and deployment process.

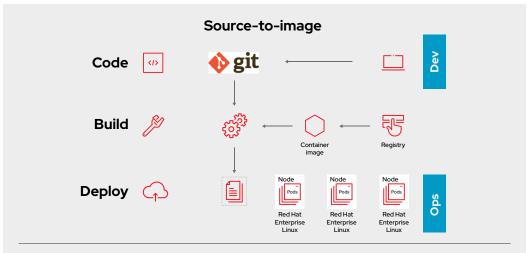


Figure 3. Source-to-image is a toolkit and workflow for building reproducible ready-to-run container images from source code.



Red Hat OpenShift image streams can be used to watch changes to external images deployed in your cluster. Image streams work with all the native resources available in Red Hat OpenShift, such as builds or deployments, jobs, replication controllers, or replica sets. By watching an image stream, builds and deployments can receive notifications when new images are added or modified and react by automatically launching a build or deployment, respectively.

For example, consider an application built with three container image layers: base, middleware, and the application layer. An issue is discovered in the base image and that image is rebuilt by Red Hat and pushed to Red Hat's Ecosystem Catalog. With image streams enabled, Red Hat OpenShift can detect that the image has changed. For builds that are dependent on this image and that have triggers defined, Red Hat OpenShift will automatically rebuild the application image, incorporating the fixed base image.

Once the build is complete, the updated custom image is pushed to Red Hat OpenShift's internal registry. Red Hat OpenShift immediately detects changes to images in its internal registry. For applications where deploy triggers are defined, the updated image is automatically deployed, keeping the code running in production identical to the most recently updated image. All of these capabilities work together to integrate security capabilities into your CI/CD process and pipeline.

4. Integrate security into the application pipeline

Red Hat OpenShift includes integrated instances of Jenkins for CI and Tekton, a Kubernetes CI/CD pipeline that works for containers (including serverless). Red Hat OpenShift also includes rich RESTful application programming interfaces (APIs) that you can use to integrate your own build or CI/CD tools, including a private image registry.

A best practice for application security is to integrate automated security testing into your pipeline, including your registry, your integrated development environment (IDE), and your CI/CD tools.

- ▶ **Registry:** Container images can and should be scanned in your private container registry. With Quay, you can use the Clair security scanner or the Red Hat Advanced Cluster Security scanner integration to notify developers of any policy violating vulnerabilities as they are discovered. Alternatively, multiple third-party certified container scanning solutions can be found in the Red Hat Ecosystem Catalog.
- ▶ **IDE:** Red Hat Dependency Analytics integrated development environment (IDE) features plugins that provide vulnerability warnings and remediation advice for project dependencies when the code is first brought into the IDE.
- ▶ **CI/CD:** Scanners can be integrated with CI for real-time assessments—cataloging the open source packages in your container, notifying you of any known vulnerabilities, and updating you when new vulnerabilities are discovered in previously scanned packages.
- Additionally, a CI process should include policies that flag builds with issues discovered by security scans so a team can take appropriate action to address those issues as soon as possible. Red Hat Advanced Cluster Security integrates with CI/CD tooling to watch, notify, and enforce based on vulnerabilities and cluster misconfigurations. Organizations can enforce policies such as denying deployments with CAP_SYS_ADMIN capabilities, even by a privileged user. Red Hat Advanced Cluster Security's holistic approach to risk assessment will inform you of issues in your Kubernetes clusters and comes with default and configurable policies that you can monitor and enforce in the build, deploy, and runtime stages.



- You should also include a solution such as KubeLinter into your CI process to evaluate Kubernetes YAML files and Helm charts for security misconfigurations.
- Finally, we recommend that you sign custom-built container images so that you can be sure they are not tampered with between build and deployment.

Deploy: Managing deployment configuration, security, and compliance

Effective security of your deployment includes securing the Kubernetes platform as well as automating deployment policies. Red Hat OpenShift includes the following capabilities out of the box:

- 5. Platform configuration and life-cycle management.
- 6. Identity and access management.
- 7. Security for platform data and attached storage.
- 8. Deployment policies.

5. Platform configuration and life-cycle management

The Cloud Native Computing Foundation (CNCF) Kubernetes Security Audit concluded that the greatest security threat to Kubernetes is the complexity of configuring and hardening Kubernetes components. Red Hat OpenShift meets that challenge through the use of Kubernetes Operators.

A Kubernetes Operator is a method of packaging, deploying, and managing a Kubernetes-native application. A Kubernetes Operator acts as a custom controller that can extend the Kubernetes API with the application-specific logic required to manage the application. Every Red Hat OpenShift platform component is wrapped in an operator, delivering automated configuration, monitoring, and management. Individual operators directly configure components such as the API server and the software-defined network (SDN) while the cluster version operator manages multiple operators across the platform. Operators let you automate cluster management, including updates, from the kernel to services higher in the stack.

One of the key values of a container platform is that it supports developer self-service, making it easier and faster for your development teams to deliver applications built on approved layers. A self-service portal gives your teams enough control to foster collaboration while still providing security. The Operator Lifecycle Manager (OLM) provides the framework for Red Hat OpenShift cluster users to find and use operators to deploy the services needed to enable their applications. With OLM, users can install, upgrade, and assign role-based access control (RBAC) to available operators.

To help with compliance, Red Hat OpenShift provides the Compliance Operator to automate the platform's compliance with technical controls required by compliance frameworks. The Compliance Operator lets Red Hat OpenShift administrators describe the desired compliance state of a cluster and provides them with an overview of gaps and ways to remediate them. The Compliance Operator assesses compliance of all platform layers, including the nodes running the cluster. The File Integrity Operator is also available to run file integrity checks on the cluster nodes' filesystems to audit for changes to sensitive files.

Configuration and life-cycle management across multiple clusters are discussed in item eight in this whitepaper.



6. Identity and access management

Given the wealth of features in Kubernetes for both developers and administrators, strong identity management and RBAC are critical elements of the container platform. Kubernetes APIs are key to automating container management at scale. For example, APIs are used to initiate and validate requests, including configuring and deploying pods and services.

API authentication and authorization are critical for providing security for your container platform. The API server is a central point of access and should receive the highest level of scrutiny. The Red Hat OpenShift control plane includes built-in authentication through the Cluster Authentication Operator. Developers, administrators, and service accounts obtain OAuth access tokens to authenticate themselves to the API. As an administrator, you can configure the identity provider of your choice to the cluster so users can authenticate before receiving a token. Nine identity providers are supported, including lightweight directory access protocol (LDAP) directories. Red Hat Advanced Cluster Management can be used to configure identity providers across a fleet of clusters.

Fine-grained RBAC is enabled by default in Red Hat OpenShift. RBAC objects determine whether a user or service account is allowed to perform a given action within a cluster. Cluster administrators can use the cluster roles and bindings to control access levels to the OpenShift cluster and to projects within the cluster.

Since RBAC affects your user and application access, managing your RBAC controls in an automated and more secure method is critical. Red Hat Advanced Cluster Management will help you create default RBAC policies for your clusters to support reproducibility and scalability. Red Hat Advanced Cluster Security correlates all of your RBAC controls across your hybrid or multicloud environment with container and runtime data to analyze risk.

7. Security for platform data

Red Hat OpenShift hardens Kubernetes by default to provide security for data in transit. It also includes options for data security at rest.

Red Hat OpenShift protects platform data in transit by:

- Encrypting data in transit via https for all container platform components communicating between each other.
- > Sending all communication with the control plane over transport layer security (TLS).
- Traffic between etcd peer members is encrypted with a certificate authority (CA) and certificates specific to those components. (In Kubernetes, etcd stores the persistent master state while other components watch etcd for changes to bring themselves into the specified state.)
- Automatically rotating platform certificates and keys.

Red Hat OpenShift protects platform data at rest by:

- Optionally encrypting Red Hat Enterprise Linux CoreOS disks and the etcd datastore for additional security.
- Providing Federal Information Processing Standards (FIPS) readiness for Red Hat OpenShift. FIPS 140-2 is a US government security standard used to approve cryptographic modules. When Red Hat Enterprise Linux CoreOS is booted in FIPS mode, Red Hat OpenShift platform components call Red Hat Enterprise Linux cryptographic modules. Learn more from the e-book, Red Hat OpenShift security guide.



Red Hat Advanced Cluster Management can be used to monitor certificate expiration dates and to enforce encryption of the etcd datastore across your fleet of clusters.

Containers are useful for both stateless and stateful applications. Red Hat OpenShift supports both ephemeral and persistent storage. Protecting attached storage is a key element of securing stateful services. Red Hat OpenShift supports multiple storage types, including network file system (NFS), Amazon Web Services (AWS) Elastic Block Stores (EBS), Google Compute Engine (GCE) Persistent Disks, Azure Disk, iSCSI, and Cinder.

In addition, Red Hat OpenShift Data Foundation is persistent, software-defined storage integrated with and optimized for Red Hat OpenShift. OpenShift Data Foundation offers highly scalable, persistent storage for cloud-native applications that require features such as encryption, replication, and availability across the hybrid multicloud.

- A **persistent volume (PV)** can be mounted on a host in any way supported by the resource provider. Providers will have different capabilities and each PV's access modes are set to the specific modes supported by that particular volume. For example, NFS can support multiple read/write clients, but a specific NFS PV might be exported on the server as read-only. Each PV gets its own set of access modes describing that specific PV's capabilities. Such as ReadWriteOnce, ReadOnlyMany, and ReadWriteMany.
- ▶ For **shared storage** (e.g., NFS, Red Hat Ceph® Storage), the trick is to have the shared storage PV register its group ID (gid) as an annotation on the PV resource. When the PV is claimed by the pod, the annotated gid will be added to the <u>supplemental groups</u> of the pod and give that pod access to the contents of the shared storage.
- For block storage (e.g., EBS, GCE Persistent Disks, iSCSI), container platforms can use Security-Enhanced Linux (SELinux) capabilities to provide security for the root of the mounted volume for non-privileged pods, making the mounted volume owned by, and only visible to, the container it is associated with

Of course, you should also take advantage of the security features available in your chosen storage solution.

8. Automate policy-based deployment

Strong security includes automated policies that you can use to manage container and cluster deployment from a security point of view.

▶ Policy-based container deployment

Red Hat OpenShift clusters can be configured to **allow or disallow** images to be pulled from specific image registries. It is a best practice for production clusters to allow images to be deployed only from your private registry.

Red Hat OpenShift's Security context constraints (SCCs) admission controller plug-in defines a set of conditions that a pod must run with in order to be accepted into the system. **Security context constraints** let you drop privileges by default, which is important and still the best practice. Red Hat OpenShift security context constraints (SCCs) ensure that, by default, no privileged containers run on OpenShift worker nodes. Access to the host network and host process IDs are denied by default. Users with the required permissions can adjust the default SCC policies to be more permissive if they choose.



Red Hat Advanced Cluster Management for Kubernetes provides **advanced application life-cycle management** using open standards to deploy applications using placement policies that are integrated into existing CI/CD pipelines and governance controls.

Red Hat Advanced Cluster Security for Kubernetes provides built-in and configurable policies to enforce security defaults. Creating policies for allowing or disallowing images from a private registry can be enabled and enforced across all of your clusters. Severe container vulnerability scores, container misconfigurations, and privileged container access are a few examples of policies that can be enabled and enforced to limit the attack surface in your clusters.

Policy-based multicluster management

Deploying multiple clusters can be useful to provide application high availability across multiple availability zones, functionality for common management of deployments, or migrations across multiple cloud providers, such as AWS, Google Cloud, and Microsoft Azure. When managing multiple clusters, your orchestration tools will need to provide the security you require across the different deployed instances. As always, configuration, authentication, and authorization are key—as is the ability to pass data more securely to your applications, wherever they run, and managing application policies across clusters. Red Hat Advanced Cluster Management provides:

- Multicluster life-cycle management that allows you to create, update, and destroy Kubernetes clusters reliably, consistently, and at scale.
- Policy-driven governance risk and compliance that utilize policies to automatically configure and maintain consistency of security controls according to industry standards. You can also specify a compliance policy to apply across one or more managed clusters.

Protect running applications

Beyond infrastructure, maintaining application security is critical. Providing security for your containerized applications requires:

- 9. Container isolation.
- 10. Application and network isolation.
- 11. Application access security.
- 12. Observability.

9. Container isolation

To take full advantage of container packaging and orchestration technology, the operations team needs the right environment for running containers. Operation teams need an OS that can better secure containers at the boundaries—protecting the host kernel from container escapes and containers from each other.

Containers are Linux processes with isolation and resource confinement that let you run sandboxed applications on a shared host kernel. Your security approach to containers should be the same as your security approach to any running process on Linux.



NIST special publication 800-190 recommends using a container-optimized OS for additional security. As the operating system base for Red Hat OpenShift, Red Hat Enterprise Linux CoreOS reduces the attack surface by minimizing the host environment and tuning it for containers. Red Hat Enterprise Linux CoreOS only contains the packages necessary to run Red Hat OpenShift and its userspace is deployed as read-only. The platform is tested, versioned, and shipped in conjunction with Red Hat OpenShift, and it is managed by the cluster. Red Hat Enterprise Linux CoreOS installations and updates are automated and always compatible with the cluster. It also supports the infrastructure of your choice, inheriting most of the Red Hat Enterprise Linux ecosystem.

Every Linux container running on a Red Hat OpenShift platform is protected by powerful Red Hat Enterprise Linux security features built into Red Hat OpenShift nodes. Linux namespaces, SELinux, control groups (Cgroups), capabilities, and secure computing mode (seccomp) are used to provide security for containers running on Red Hat Enterprise Linux.

- Linux namespaces provide the fundamentals of container isolation. A namespace makes a container appear to the processes within the namespace that they have their own instance of global resources. Namespaces provide the abstraction that gives the impression you are running on your own OS from inside a container.
- ▶ SELinux provides an additional layer of security to keep containers isolated from each other and from the host. SELinux allows administrators to enforce mandatory access controls (MAC) for every user, application, process, and file. SELinux will stop you if you manage to break out of the namespace abstraction (accidentally or on purpose). SELinux mitigates container runtime vulnerabilities, and well-ordered SELinux configurations can prevent container processes from escaping their containment.
- Cgroups limit, account for, and isolate the resource usage (e.g., CPU, memory, disk I/O, network) of a collection of processes. Use Cgroups to prevent your container resources from being overtaken by another container on the same host. Cgroups can also be used to control pseudodevices—a popular attack vector.
- Linux capabilities can be used to lock down privileges in a container. Capabilities are distinct units of privilege that can be independently enabled or disabled. Capabilities allow you to do things such as send raw internet protocol (IP) packets or bind to ports below 1024. When running containers, you can drop multiple capabilities without impacting the vast majority of containerized applications.
- Finally, a secure computing mode (seccomp) profile can be associated with a container to restrict available system calls.

In addition to using Cgroups to isolate resource usage, Red Hat OpenShift offers the ability to manage resource quotas per project and across projects. Project quotas can limit how much damage a rogue token is able to do. Red Hat Advanced Cluster Management can enforce resource quotas across your fleet of clusters.

Red Hat Advanced Cluster Security has built-in compliance support for NIST SP 800-190, which displays all of the compliance recommendations along with the associated workloads. The recommendations offer suggestions for any out-of-compliance applications and provide users with the information to take action accordingly.



10. Application and network isolation

Multitenant security is essential for enterprise-scale use of Kubernetes. Multitenancy allows you to have different teams use the same cluster while preventing unauthorized access to each other's environments. Red Hat OpenShift supports multitenancy through a combination of kernel namespaces, SELinux, RBAC, Kubernetes namespaces, and network policies.

- ▶ **Red Hat OpenShift projects** are Kubernetes namespaces with SELinux annotations. Projects isolate applications across teams, groups, and departments. Local roles and bindings are used to control who has access to individual projects.
- ▶ **Security context constraints** let you drop privileges by default, an important best practice to follow. With Red Hat OpenShift SCCs, by default, no privileged containers run on OpenShift worker nodes. Access to the host network and host process IDs are also denied by default.

Deploying modern microservices-based applications in containers often means deploying multiple containers distributed across multiple nodes. These microservices need to discover and communicate with each other. With network defense in mind, you need a container platform that allows you to take a single cluster and segment the traffic to isolate different users, teams, applications, and environments within that cluster. You also need tools to manage external access to the cluster and access from cluster services to external components. Achieving network isolation requires the following key properties:

- ▶ Ingress traffic control. Red Hat OpenShift includes CoreDNS to provide a name resolution service to pods. The Red Hat OpenShift router (HAProxy) supports ingress and routes to provide external access to services running on-cluster. Both support reencrypt and passthrough policies: "reencrypt" decrypts and reencrypts HTTP traffic when forwarding it whereas "passthrough" passes traffic through without terminating TLS.
- ▶ **Network namespaces.** The first line in network defenses comes from network namespaces. Each collection of containers (known as a "pod") gets its own IP and port range to bind to, thereby isolating pod networks from each other on the node. The pod IP addresses are independent of the physical network that Red Hat OpenShift nodes are connected to.
- Network policies: The Red Hat OpenShift SDN uses network policies to provide fine-grained control of communication between pods. Network traffic can be controlled to any pod from any other pod, on specific ports and in specific directions. When network policies are configured in multitenant mode, each project gets its own virtual network ID, thereby isolating project networks from each other on the node. In multitenant mode, (by default) pods within a project can communicate with each other, but pods from different namespaces cannot send packets to or receive packets from pods or services of a different project.
- ▶ **Egress traffic control.** Red Hat OpenShift also provides the ability to control egress traffic from services running on the cluster using either router or firewall methods. For example, you can use IP allowlisting to provide access to an external database.

Red Hat Advanced Cluster Security for Kubernetes provides additional capabilities to help you manage network isolation. Red Hat Advanced Cluster Security catalogs all active and allowed network connections within the cluster, including external entities, along with network baselines and further deployment context. Additionally network policies are recommended based on traffic usage,



and you can simulate the effect of your network policies before applying them. Network policies allowlisting external entities that can be set up and enforced across your clusters. Any traffic flow breaking the typical network flow will be marked as anomalous behavior.

11. Securing application access

Improving the security of your applications includes managing application user and API authentication and authorization.

Controlling user access

Web single sign-on (SSO) capabilities are a key part of modern applications. Container platforms can come with a number of containerized services for developers to use when building their applications. Red Hat Single Sign-On is a fully supported, out-of-the-box security assertion markup language (SAML) 2.0 or OpenID Connect-based authentication, web single sign-on, and federation service based on the upstream Keycloak project. Red Hat Single Sign-On features client adapters for Red Hat Fuse and Red Hat JBoss Enterprise Application Platform. Red Hat Single Sign-On supports authentication and web single sign-on for Node.js applications and can be integrated with LDAP-based directory services including Microsoft Active Directory and Red Hat Enterprise Linux Identity Management. Red Hat Single Sign-On also integrates with social log-in providers such as Facebook, Google, and Twitter.

Controlling API access

APIs are key to applications composed of microservices. These applications have multiple independent API services, leading to proliferation of service endpoints which require additional tools for governance. We recommend using an API management tool. Red Hat 3scale API Management gives you a variety of standard options for API authentication and security that can be used alone or in combination to issue credentials and control access.

The access control features available in Red Hat 3scale API Management go beyond basic security and authentication. Application and account plans let you restrict access to specific endpoints, methods, and services, and apply access policies for groups of users. Application plans allow you to set rate limits for API usage and control traffic flow for groups of developers. You can set per-period limits for incoming API calls to protect your infrastructure and keep traffic flowing smoothly. You can also automatically trigger overage alerts for applications that reach or exceed rate limits and define behavior for over-limit applications.

Securing application traffic

Improving security for application traffic with cluster ingress and egress options is covered in section 10 of this whitepaper. For microservice-based applications, security traffic between services on the cluster is equally important. A service mesh can be used to deliver this management layer. The term "service mesh" describes the network of microservices that make up applications in a distributed microservice architecture and the interactions between those microservices.

Based on the open source Istio project, Red Hat OpenShift Service Mesh adds a transparent layer on existing distributed applications for managing service-to-service communication without requiring any changes to the service code. Red Hat OpenShift Service Mesh uses a multitenant operator to manage the control plane life cycle, allowing OpenShift Service Mesh to be used on a



per-project basis. Furthermore, OpenShift Service Mesh does not require cluster-scoped RBAC resources.

Red Hat OpenShift Service Mesh provides discovery and load balancing as well as key security capabilities, like service-to-service authentication and encryption, failure recovery, metrics, and monitoring.

3scale Istio Adapter is an optional adapter that allows you to label a service running within Red Hat OpenShift Service Mesh.

12. Observability

The ability to monitor and audit a Red Hat OpenShift cluster is an important part of safeguarding the cluster and its users against inappropriate usage. Red Hat OpenShift includes built-in monitoring and auditing as well as an optional logging stack.

Red Hat OpenShift services connect to the built-in monitoring solution composed of Prometheus and its ecosystem. An alert dashboard is available. Cluster administrators can optionally enable monitoring for user-defined projects. Applications deployed to Red Hat OpenShift can be configured to take advantage of the cluster monitoring components.

Auditing events is a security best practice and generally required to comply with regulatory frameworks. At its core, Red Hat OpenShift auditing was designed using a cloud-native approach to provide both centralization and resiliency. In Red Hat OpenShift, host auditing and event auditing are enabled by default on all nodes. Red Hat OpenShift provides extraordinary flexibility for configuring management and access to auditing data. You can control the amount of information that is logged to the API server audit logs by choosing which audit log policy profile to use.

Monitoring, audit, and log data is RBAC-protected. Project data is available to project administrators and cluster data is available to cluster administrators. Organizations should take advantage of the Kubernetes API to create an audit log policy and monitor the Kubernetes API. Monitoring Kubernetes API events provides organizational insight into the specific Kubernetes API actions and requests, and can notify teams if high risk commands are being misused internally or utilized by malicious actors. Red Hat Advanced Cluster Security will watch for specific OpenShift events, such as shell access or port-forwarding events that are high-risk.

As a best practice, configure your cluster to forward all audit and log events to a security information and event management (SIEM) system for integrity management, retention, and analysis. Cluster administrators can deploy cluster logging to aggregate all the logs from the Red Hat OpenShift cluster, such as host and API audit logs, as well as application container logs and infrastructure logs. Cluster logging aggregates these logs from throughout your cluster nodes and stores them in a default log store. Multiple options are available for forwarding logs to the SIEM of your choice.

Extending security with a robust ecosystem

To further enhance your container and Kubernetes security or to meet existing policies, you may choose to integrate with third-party security tools. Red Hat has a broad ecosystem of certified partner solutions such as:

- Privileged access management.
- External certificate authorities.



- External vaults and key management solutions.
- ▶ Container content scanners and vulnerability management tools.
- ▶ Container runtime analysis tools.
- ▶ SIEM.

Conclusion

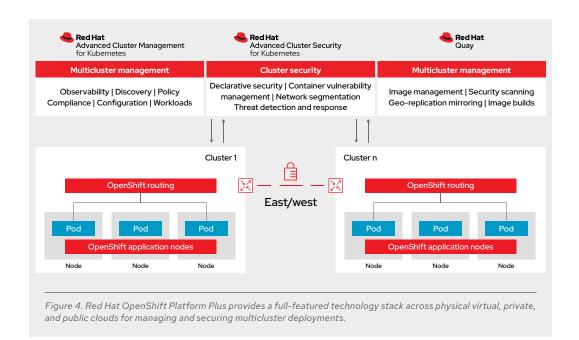
Deploying container-based applications and microservices is not just about security. Your container platform needs to provide an experience that works for your developers and your operations team. You need a security-focused, enterprise-grade, container-based application platform that empowers developers and operators to achieve their project goals, while also improving operational efficiency and infrastructure utilization.

Red Hat OpenShift is built on a core of standard and portable Linux containers that deliver built-in security features, including:

- ▶ Integrated build and CI/CD tools for more secure DevOps practices.
- ▶ Hardened, enterprise-ready Kubernetes with built-in platform configuration, compliance, and life-cycle management.
- ▶ Strong RBAC with integrations to enterprise authentication systems.
- Options for managing cluster ingress and egress.
- ▶ Integrated SDN and service mesh with support for network microsegmentation.
- ▶ Support for providing security for remote storage volumes.
- ▶ Red Hat Enterprise Linux CoreOS, optimized for running containers at scale with strong isolation.
- Deployment policies to automate runtime security.
- Integrated monitoring, audit, and logging.

Red Hat OpenShift also provides the largest collection of supported programming languages, frameworks, and services (Figure 4). Red Hat Advanced Cluster Management for Kubernetes provides tightly integrated multicluster management.

Red Hat OpenShift is available to run on Red Hat OpenStack® Platform, VMware, bare metal, AWS, Google Cloud Platform, Azure, IBM Cloud, and any platform that supports Red Hat Enterprise Linux. Red Hat also provides Red Hat OpenShift Dedicated on AWS and Google Cloud as a public cloud service. Azure Red Hat OpenShift is jointly offered by Red Hat and Microsoft. Red Hat OpenShift Service on AWS is jointly offered by Red Hat and Amazon.



Red Hat is a leading provider bringing trusted open source solutions to enterprise customers for over two decades, and we bring this same level of trust and security to containers through solutions like Red Hat OpenShift Platform Plus, and our container-enabled Red Hat product portfolio.

Expand your security tool kit

Find, try, and buy container-based security software on Red Hat Marketplace. Deploy to any cloud running Red Hat OpenShift.



About Red Hat

Red Hat is the world's leading provider of enterprise open source software solutions, using a community-powered approach to deliver reliable and high-performing Linux, hybrid cloud, container, and Kubernetes technologies. Red Hat helps customers develop cloud-native applications, integrate existing and new IT applications, and automate and manage complex environments. A trusted adviser to the Fortune 500, Red Hat provides award-winning support, training, and consulting services that bring the benefits of open innovation to any industry. Red Hat is a connective hub in a global network of enterprises, partners, and communities, helping organizations grow, transform, and prepare for the digital future.

f facebook.com/redhatinc

in linkedin.com/company/red-hat

North America 1888 REDHAT1 www.redhat.com Europe, Middle East, and Africa 00800 7334 2835 europe@redhat.com Asia Pacific +65 6490 4200 apac@redhat.com **Latin America** +54 11 4329 7300 info-latam@redhat.com